EVERLIGHT EVERLIGHT ELECTRONICS CO., LTD.

Technical Data Sheet

0603 Package Chip LED(0.6mm Height)

Features

- Package in 8mm tape on 7" diameter reel.
- Compatible with automatic placement equipment.
- Compatible with infrared and vapor phase reflow solder process.
- Mono-color type.
- Pb-free.
- The product itself will remain within RoHS complaint version

Descriptions

- The 19-213 SMD LED is much smaller than lead frame type components, thus enable smaller board size, higher packing density, reduced storage space and finally smaller equipment to be obtained.
- Besides, lightweight makes them ideal for miniature applications. etc.

Applications

- Backlighting in dashboard and switch.
- Telecommunication: indicator and backlighting in telephone and fax.
- Flat backlight for LCD, switch and symbol.
- General use.

Device Selection Guide

De ré Ni-	Chip	E: 44 - J. C L	Derin Color
Part <mark>No</mark> .	Material	Emitted Color	Resin Color
19-213/S2C-AN1P2B/3T	AlGaInP	Brilliant Orange	Water Clear

Everlight Electronics Co., Ltd. Device No:SZDSE-193-S16

http://www.everlight.com Prepared date:26-Dec-2007

Page: 1 of 10 Prepared by: Xiaoyan

Revision :1 LifecyclePhase:正式發行 Release Date:2008-09-20 00:16:11.0

Expired Period: Forever

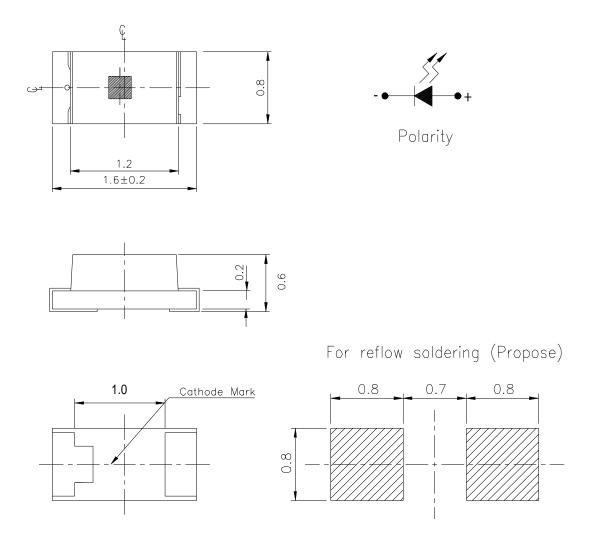
Rev 1



19-213/S2C-AN1P2B/3T



Package Outline Dimensions



Note: Tolerances Unless Dimension is ±0.1mm ,Unit = mm

Everlight Electronics Co., Ltd.	http://www.everlight.com	Rev 1	Page: 2 of 10
Device No:SZDSE-193-S16	Prepared date:26-Dec-2007	Prepared by: Xia	oyan
Revision :1		se Date:2008-0	9-20 00:16:11.0
LifecyclePhase:正式發行		ed Period: For	ever

Symbol Rating Unit Parameter V **Reverse Voltage** 5 V_R Forward Current I_{F} 25 mA Peak Forward Current 60 I_{FP} mA (Duty 1/10 @1KHz) 60 **Power Dissipation** Pd mW Electrostatic Discharge(HBM) ESD 2000 V -40 ~ +85 **Operating Temperature** Topr -40~+90 Storage Temperature Tstg Reflow Soldering : 260 for 10 sec. Soldering Temperature Tsol Hand Soldering : 350 for 3 sec.

Absolute Maximum Ratings (Ta=25)

Electro-Optical Characteristics (Ta=25)

Parameter	Symbol	Min.	Тур.	Max.	Unit	Condition
Luminous Intensity	Iv	28.5		72.0	mcd	
Peak Wavelength	р		611	1	nm	
Dominant Wavelength	d	6 <mark>00</mark> .5		612.5	nm	
Spectrum Radiation Bandwidth	U1		17		nm	I _F =20mA
Viewing Angle	2 1/2		120		deg	
Forward Voltage	$V_{\rm F}$	1.75		2.35	V	
Reverse Current	I _R			10	μA	V _R =5V

Notes:

- 1. Tolerance of Luminous Intensity ±11%
- 2. Tolerance of Dominant Wavelength ±1nm
- 3. Tolerance of Forward Voltage ±0.1V

Everlight Electronics Co., Ltd.http://www.everlight.comRev 1Page: 3 of 10Device No:SZDSE-193-S16Prepared date:26-Dec-2007Prepared by: Xiaoyan

Revision : 1 LifecyclePhase:正式發行 Release Date:2008-09-20 00:16:11.0

<u>19-213/S2C-AN1P2B/3T</u>

Bin Range Of Dom. Wavelength

Group	Bin	Min	Max	Unit	Condition
	D8	600.5	603.5	nm	I _F =20mA
	D9	603.5	606.5		
A	D10	606.5	609.5		
	D11	609.5	612.5		

Bin Range Of Luminous Intensity

Bin	Min	Max	Unit	Condition	
N1	28.5	36.0	mcd	~	
N2	36.0	45.0		1 20 4	
P1	45.0	57.0		I _F =20mA	
P2	57.0	72.0			

Bin Range Of Forward Voltage						
Group	Bin	Min	Max	Unit	Condition	
	0	1.75	1.95			
В	1	1.95	2.15	V	I _F =20mA	
	2	2.15	2.35			

Notes:

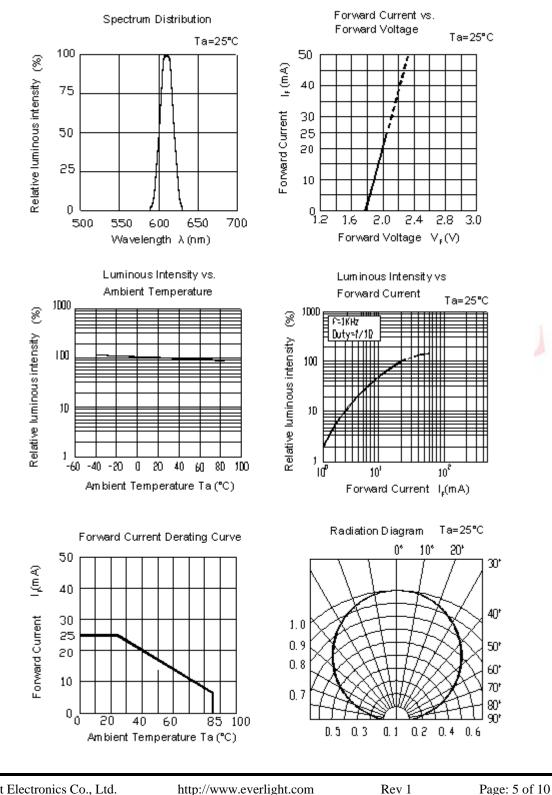
- 1. Tolerance of Luminous Intensity ±11%
- 2. Tolerance of Dominant Wavelength ±1nm
- 3. Tolerance of Forward Voltage ±0.1V

Everlight Electronics Co., Ltd.	
Device No:SZDSE-193-S16	

http://www.everlight.com Prepared date:26-Dec-2007

Rev 1 Page: 4 of 10 Prepared by: Xiaoyan

Revision :1 LifecyclePhase:正式發行 Release Date:2008-09-20 00:16:11.0



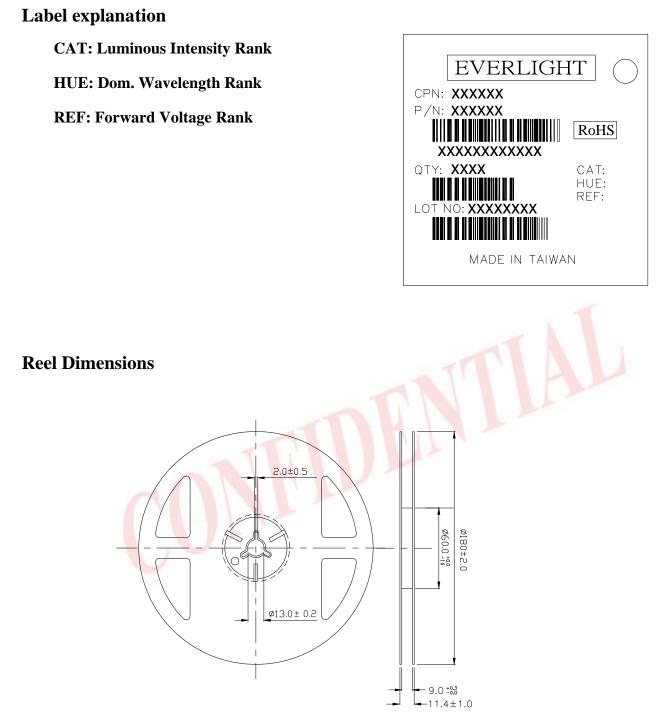
Typical Electro-Optical Characteristics Curves

EVERLIGHT

Everlight Electronics Co., Ltd. Device No:SZDSE-193-S16 http://www.everlight.com Prepared date:26-Dec-2007

Prepared by: Xiaoyan

Revision : 1 LifecyclePhase:正式發行 Release Date:2008-09-20 00:16:11.0



Note: The tolerances unless mentioned are ± 0.1 , Unit = mm.

Everlight Electronics Co., Ltd. Device No:SZDSE-193-S16 http://www.everlight.com Prepared date:26-Dec-2007 Rev 1 Page: 6 of 10 Prepared by: Xiaoyan

Revision : 1 LifecyclePhase:正式發行 Release Date:2008-09-20 00:16:11.0

Progressive direction 0.25 4.0 1,50 2.0 д**.**5 0.0 0 62 0.81 4.0 0.86 Polarity **Note:** Tolerances Unless Dimension is ±0.1mm,Unit = mm **Moisture Resistant Packaging** 5 Aluminum moisture-proof bag Label Label Desiccant

Carrier Tape Dimensions: Loaded quantity 3000 PCS per reel

Everlight Electronics Co., Ltd. Device No:SZDSE-193-S16 http://www.everlight.com Prepared date:26-Dec-2007 Rev 1 Page: 7 of 10 Prepared by: Xiaoyan

Revision : 1 LifecyclePhase:正式發行 Release Date:2008-09-20 00:16:11.0

Reliability Test Items And Conditions

The reliability of products shall be satisfied with items listed below. Confidence level : 90%

LTPD: 10%

No.	Items	Test Condition	Test Hours/Cycles	Sample Size	Ac/Re
1	Reflow Soldering	Temp. : 260 ±5 Min. 5sec.	6 Min.	22 PCS.	0/1
2	Temperature Cycle	H : +100 15min 5 min L : -40 15min	300 Cycles	22 PCS.	0/1
3	Thermal Shock	H : +100 5min 10 sec L : -10 5min	300 Cycles	22 PCS.	0/1
4	High Temperature Storage	Temp. : 100	1000 Hrs.	22 PCS.	0/1
5	Low Temperature Storage	Temp. : -40	1000 Hrs.	22 PCS.	0/1
6	DC Operating Life	IF = 20 mA	1000 Hrs.	22 PCS.	0/1
7	High Temperature / High Humidity	85 / 85%RH	1000 Hrs.	22 PCS.	0/1

Everlight Electronics Co., Ltd. Device No:SZDSE-193-S16 http://www.everlight.com Prepared date:26-Dec-2007

Rev 1 Page: 8 of 10 Prepared by: Xiaoyan

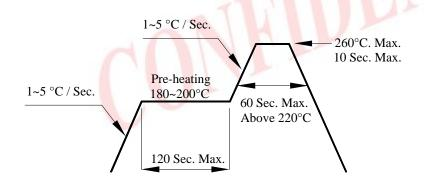
Revision : 1 LifecyclePhase:正式發行 Release Date:2008-09-20 00:16:11.0

Precautions For Use

1. Over-current-proof

Customer must apply resistors for protection, otherwise slight voltage shift will cause big current change (Burn out will happen).

- 2. Storage
 - 2.1 Do not open moisture proof bag before the products are ready to use.
 - 2.2 Before opening the package: The LEDs should be kept at 30 or less and 90%RH or less.
 - 2.3 After opening the package: The LED's floor life is 1 year under 30 or less and 60% RH or less.If unused LEDs remain, it should be stored in moisture proof packages.
 - 2.4 If the moisture absorbent material (silica gel) has faded away or the LEDs have exceeded the storage time, baking treatment should be performed using the following conditions.Baking treatment : 60±5 for 24 hours.
- 3. Soldering Condition
- 3.1 Pb-free solder temperature profile



- 3.2 Reflow soldering should not be done more than two times.
- 3.3 When soldering, do not put stress on the LEDs during heating.
- 3.4 After soldering, do not warp the circuit board.

Everlight Electronics Co., Ltd.	http://www.everlight.com	Rev 1	Page: 9 of 10
Device No:SZDSE-193-S16	Prepared date:26-Dec-2007	Prepared by:	Xiaoyan

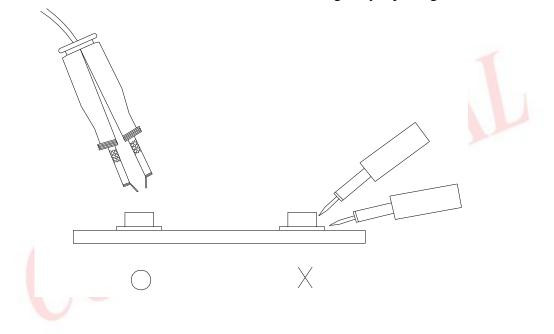
Revision :1 LifecyclePhase:正式發行 Release Date:2008-09-20 00:16:11.0 Expired Period: Forever

4.Soldering Iron

Each terminal is to go to the tip of soldering iron temperature less than 350 for 3 seconds within once in less than the soldering iron capacity 25W. Leave two seconds and more intervals, and do soldering of each terminal. Be careful because the damage of the product is often started at the time of the hand solder.

5.Repairing

Repair should not be done after the LEDs have been soldered. When repairing is unavoidable, a double-head soldering iron should be used (as below figure). It should be confirmed beforehand whether the characteristics of the LEDs will or will not be damaged by repairing.



EVERLIGHT ELECTRONICS CO., LTD. Office: No 25, Lane 76, Sec 3, Chung Yang Rd, Tucheng, Taipei 236, Taiwan, R.O.C

Tel: 886-2-2267-2000, 2267-9936 *Fax:* 886-2267-6244, 2267-6189, 2267-6306 *http://www.everlight.com*

Everlight Electronics Co., Ltd. Device No:SZDSE-193-S16 http://www.everlight.com Prepared date:26-Dec-2007

Rev 1 Page: 10 of 10 Prepared by: Xiaoyan

Revision : 1 LifecyclePhase:正式發行 Release Date:2008-09-20 00:16:11.0